Catalog # NE2-V5249



Source

Influenza A [A/Darwin/9/2021 (H3N2)] Neuraminidase (NA) Protein, His Tag (NE2-V5249) is expressed from human 293 cells (HEK293). It contains AA Lys 80 - Ile 469 (Accession # EPI_ISL_2233240, GISAID). Predicted N-terminus: His

Molecular Characterization

Poly-his Neuraminidase (NA)(Lys 80 - Ile 469) EPI ISL 2233240

This protein carries a polyhistidine tag at the N-terminus.

The protein has a calculated MW of 51 kDa. The protein migrates as 70-90 kDa and 170 kDa when calibrated against <u>Star Ribbon Pre-stained Protein Marker</u> under reducing (R) condition (SDS-PAGE) due to glycosylation.

Endotoxin

Less than 1.0 EU per μg by the LAL method.

Purity

>90% as determined by SDS-PAGE.

>90% as determined by SEC-MALS.

Formulation

Supplied as 0.2 μ m filtered solution in PBS, pH7.4 with trehalose as protectant.

Contact us for customized product form or formulation.

Shipping

This product is supplied and shipped with dry ice, please inquire the shipping cost.

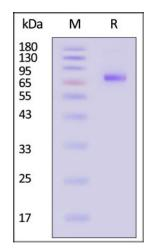
Storage

Please avoid repeated freeze-thaw cycles.

This product is stable after storage at:

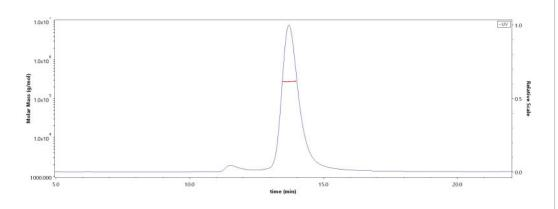
- The product MUST be stored at -70°C or lower upon receipt;
- -70°C for 3 months under sterile conditions.

SDS-PAGE



Influenza A [A/Darwin/9/2021 (H3N2)] Neuraminidase (NA) Protein, His Tag on SDS-PAGE under reducing (R) condition. The gel was stained with Coomassie Blue. The purity of the protein is greater than 90% (With <u>Star</u> <u>Ribbon Pre-stained Protein Marker</u>).

SEC-MALS



The purity of Influenza A [A/Darwin/9/2021 (H3N2)] Neuraminidase (NA) Protein, His Tag (Cat. No. NE2-V5249) is more than 90% and the molecular weight of this protein is around 270-300 kDa verified by SEC-MALS. <u>Report</u>

Bioactivity-SPR

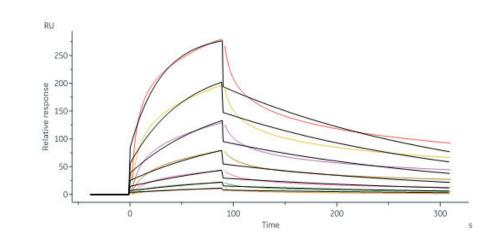


>>> www.acrobiosystems.com





Catalog # NE2-V5249



a-Neu5Ac-PAA-biotin immobilized on SA Chip can bind Influenza A [A/Darwin/9/2021 (H3N2)] Neuraminidase (NA) Protein, His Tag (Cat. No. NE2-V5249) with an affinity constant of 36.3 nM as determined in a SPR assay (Biacore 8K) (QC tested).

Background

Neuraminidase (NA) and hemagglutinin (HA) are major membrane glycoproteins found on the surface of influenza virus. Hemagglutinin binds to the sialic acidcontaining receptors on the surface of host cells during initial infection and at the end of an infectious cycle. Neuraminidase, on the other hand, cleaves the HA-sialic acid bondage from the newly formed virions and the host cell receptors during budding. Neuraminidase thus is described as a receptor-destroying enzyme which facilitates virus release and efficient spread of the progeny virus from cell to cell.

Clinical and Translational Updates



>>> www.acrobiosystems.com

