# Human Fc gamma RIIIA / CD16a (F176) Protein, His Tag (MALS & SPR verified)

Catalog # CDA-H5220



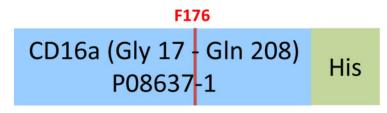
#### **Synonym**

FCGR3A,CD16A,FCG3,FCGR3,IGFR3

#### **Source**

Human CD16a (F176), His Tag(CDA-H5220) is expressed from human 293 cells (HEK293). It contains AA Gly 17 - Gln 208 (Accession # P08637-1). Predicted N-terminus: Gly 17

## **Molecular Characterization**



This protein carries a polyhistidine tag at the C-terminus.

The protein has a calculated MW of 23.7 kDa. The protein migrates as 39-51 kDa when calibrated against <u>Star Ribbon Pre-stained Protein Marker</u> under reducing (R) condition (SDS-PAGE) due to glycosylation.

#### **Endotoxin**

Less than 1.0 EU per µg by the LAL method.

## **Purity**

>95% as determined by SDS-PAGE.

>90% as determined by SEC-MALS.

#### **Formulation**

Lyophilized from  $0.22~\mu m$  filtered solution in PBS, pH7.4 with trehalose as protectant.

Contact us for customized product form or formulation.

#### Reconstitution

Please see Certificate of Analysis for specific instructions.

For best performance, we strongly recommend you to follow the reconstitution protocol provided in the CoA.

#### Storage

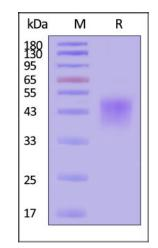
For long term storage, the product should be stored at lyophilized state at -20°C or lower.

Please avoid repeated freeze-thaw cycles.

This product is stable after storage at:

- -20°C to -70°C for 12 months in lyophilized state;
- -70°C for 3 months under sterile conditions after reconstitution.

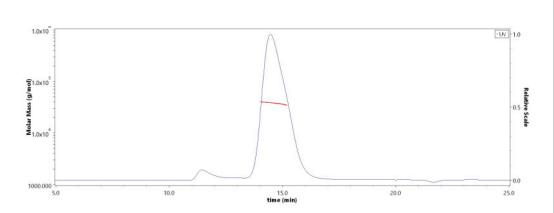
## **SDS-PAGE**



Human CD16a (F176), His Tag on SDS-PAGE under reducing (R) condition. The gel was stained with Coomassie Blue. The purity of the protein is greater than 95% (With <u>Star Ribbon Pre-stained Protein Marker</u>).

## **Bioactivity-SPR**

## **SEC-MALS**



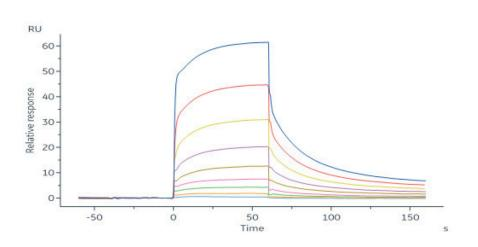
The purity of Human CD16a (F176), His Tag (Cat. No. CDA-H5220) is more than 90% and the molecular weight of this protein is around 30-45 kDa verified by SEC-MALS.

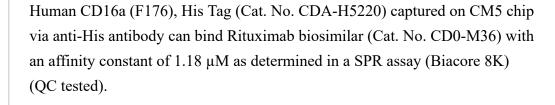
Report

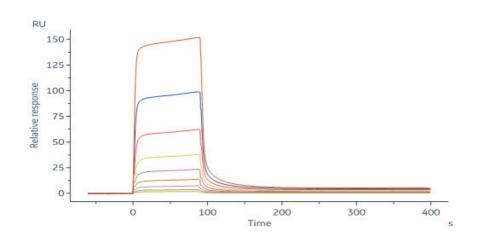
# Human Fc gamma RIIIA / CD16a (F176) Protein, His Tag (MALS & SPR verified)











Rituximab biosimilar (Cat. No. CD0-M36) captured on Protein A Chip can bind Human CD16a (F176), His Tag (Cat. No. CDA-H5220) with an affinity constant of 1.98  $\mu$ M as determined in a SPR assay (Biacore 8K) (Routinely tested).

## Background

CD16 is a low affinity Fc receptor, and has been identified as Fc receptors FcγRIIIa (CD16a) and FcγRIIIb (CD16b). These receptors bind to the Fc portion of IgG antibodies. CD16 encoded by two different highly homologous genes in a cell type-specific manner.CD16 is found on the surface of natural killer cells, neutrophil polymorphonuclear leukocytes, monocytes and macrophages.

CD16a antigen is also known as Low affinity immunoglobulin gamma Fc region receptor III-A, Fc-gamma RIII-alpha. CD16b is a low-affinity, GPI-linked receptor expressed by neutrophils and eosinophils, whereas CD16a is an intermediate affinity polypeptide-anchored transmembrane glycoprotein expressed natural killer cells, macrophages, subpopulation of T-cells, immature thymocytes and placentaltrophoblasts.CD16a is involved in phagocytosis, secretion of enzymes and inflammatory mediators, antibodydependent cytotoxicity and clearance of immune complexes. Aberrant expression or mutations of CD16a is implicated in susceptibility to recurrent viral infections, systemic lupus erythematosus, and alloimmune neonatal neutropenia.

# **Clinical and Translational Updates**

